# Kennedy Space Center Dune Restoration

Michael Jenkins, PhD, PE; Senior Principal; ATM – A Geosyntec Company Kim Rivera, PE; Department Manager; Jones Edmunds Pete Seidle, PE; Moffat-Nichol

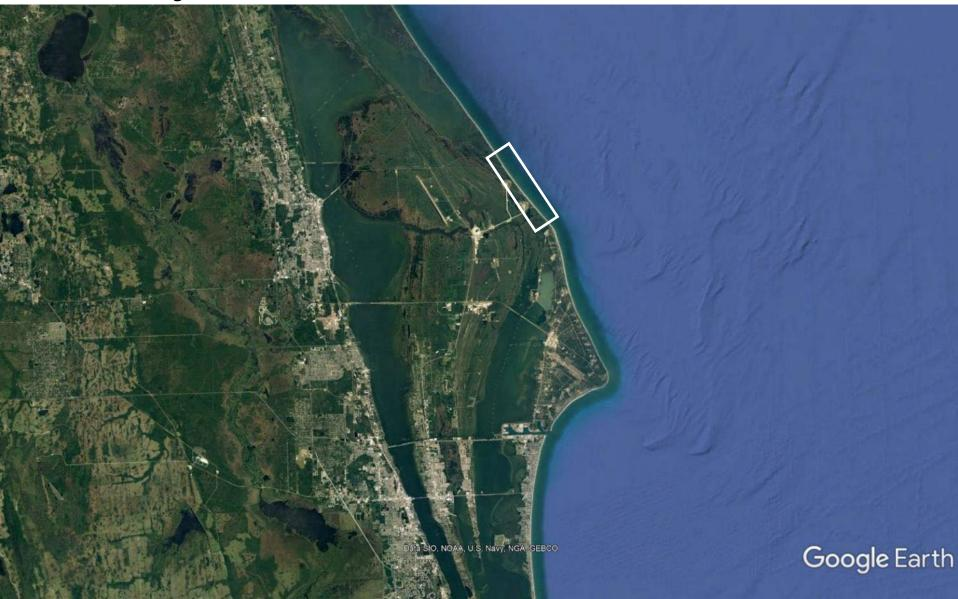
2022 National Conference on Beach Preservation Technology

St. Augustine Beach, FL February 3, 2022



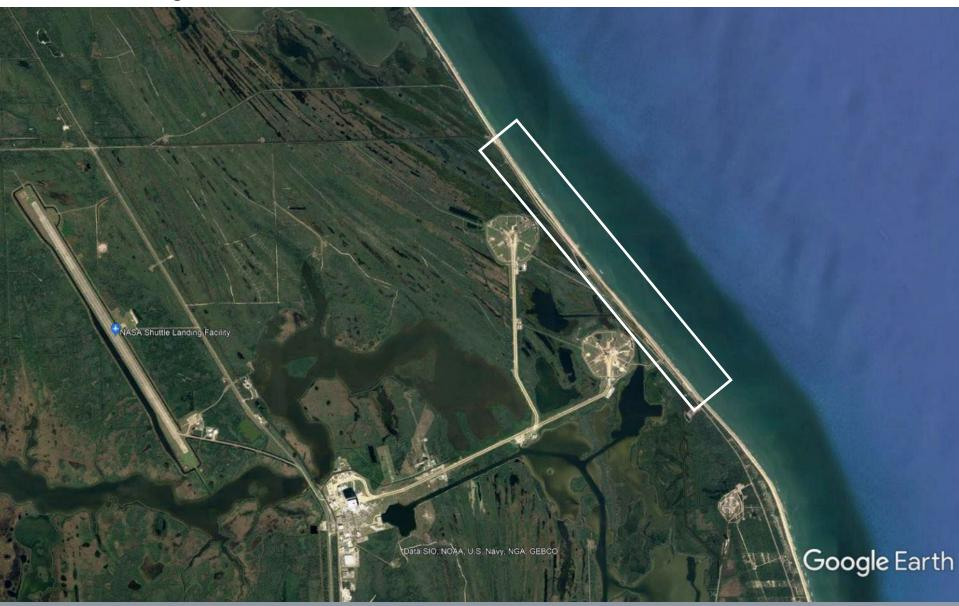


# **The Project Site**



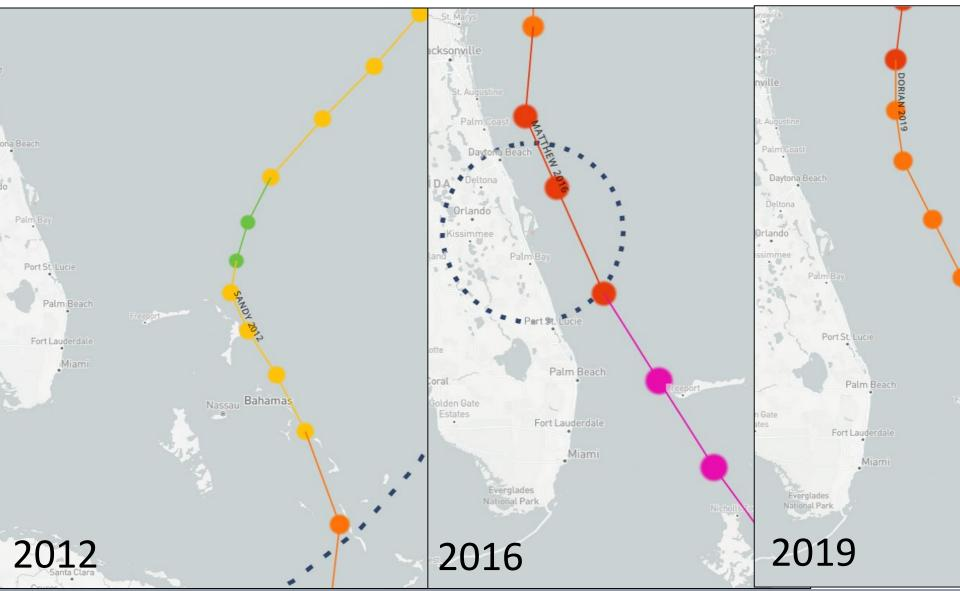


# **The Project Site**



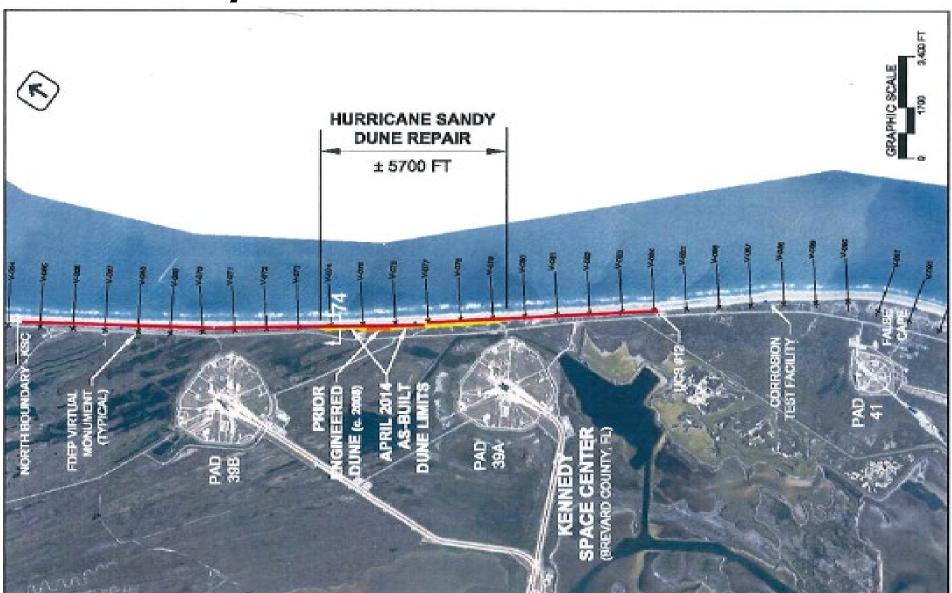


## Sandy, Mathew and Dorian





## **Post Sandy Dune Restoration**



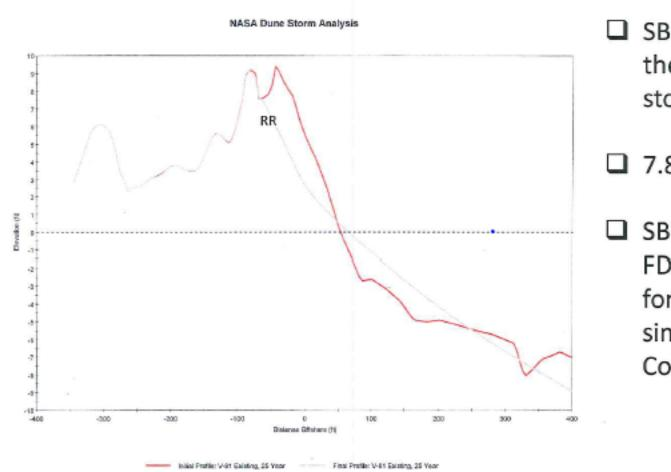




#### **Site Constraints**

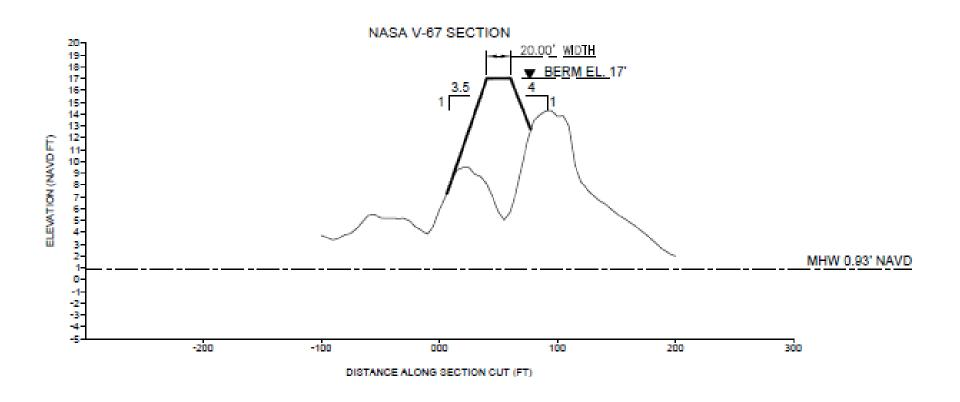
- Receding Headland Shoreline Retreat
- Upland Infrastructure
- Coastal Wetlands
- Critical Habitat
- Operational Space Port (NASA KSC)

## **SBEACH Modeling**



- SBEACH analysis showing the effects of 25 year storm on V-81.
- □ 7.8 CY/If loss.
- SBEACH inputs based on FDEP published settings for 15 and 25 Year storm simulation for Volusia County, FL.

### **Typical Dune Cross Section**





#### **Sand Sources**

- Sand source specifications Grain Size, Munsell Color and Chroma (<u>Florida Rule 62B-41.007</u>)
- Standard Practice for Dune Placement
- Grain Size, General Color, Silt Fraction, Gravel
  Fraction and Debris
- QA and QC Procedures
- Monitoring and Testing

### **Sand Sources**



#### **Sand Sources**

- On-Center:
  - KSC Beach line Samples (baseline) passed
  - All KSC Locations (3) failed (samples finer characteristics, darker color)
  - CCAFS samples (Titan and DMMA) passed
- Off-center:
  - (Cemex Davenport and Central Sand Tico) passed
  - other sources (6) failed specifications or inadequate quantity











### **Construction Summary**

#### Phase 1 and 1A (Completed Spring 2019)

- Phase 1: 340,000cy over 14,700ft (23.1 cy/lft)
- Phase 1A: additional 110,000cy over 5,000 ft (22 cy/lft) (back side of dune)

#### **Phase 2 and Dorian-Post**

- Phase 2: 70,000 cy over 4,500 ft (15.6 cy/lft)
- Dorian-Post: 35,000cy over 2,000 ft (back side of dune) (17.5 cy/lft)

Total: 555,000 CY over 3.6 Miles (avg. density 29.2 CY/lft)

#### **Lessons Learned**

- Complexities of dune construction on a receding shoreline
- Vulnerability of transition zones and project limits
- Bad things come in 3's (Sandy, Mathew and Dorian)

